#### Genomic information in routine evaluation – Genomic prediction, blending and publication criteria NAV

#### Gert Pedersen Aamand\*, Esa Mäntysaari and Jørn Pedersen

\*Nordisk Avlsværdivurdering, Agro Food Park 15, DK-8200 Aarhus N, Denmark e-mail: <u>gap@vfl.dk</u> Homepage: <u>www.nordicebv.info</u>



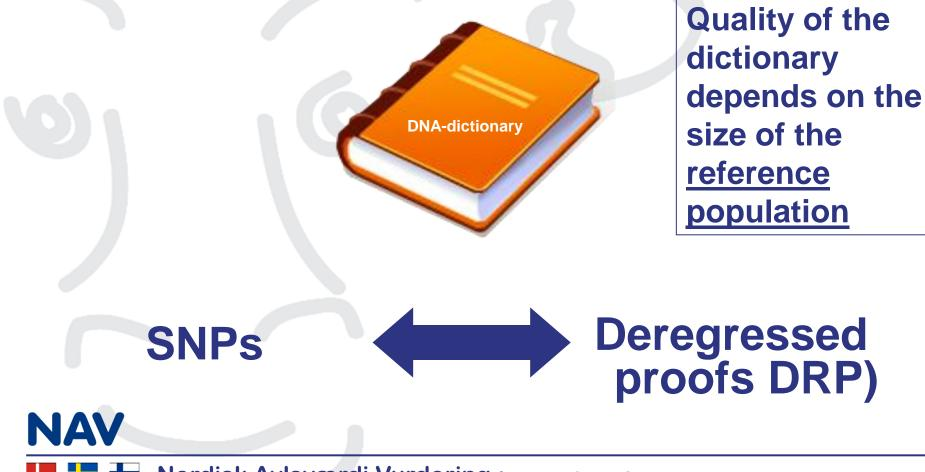
### NAV – genomic breeding values

- 1. The whole set up around genomic prediction
- 2. Streamlining RDC and Jersey
- 3. Blending/combining
- 4. Preliminary results

NAV

5. Ongoing work and plans

### Bulls with known EBV and markers (SNPs) create "DNA-dictionary"

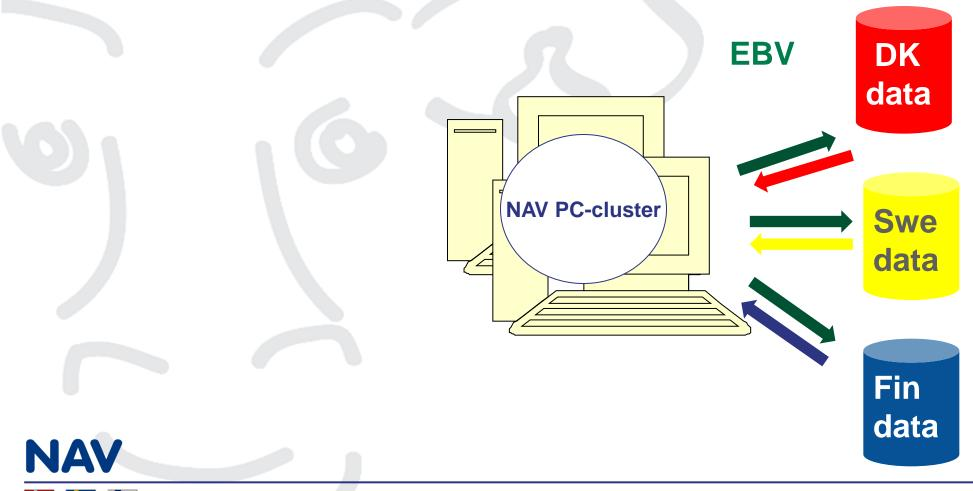


Nordisk Avlsværdi Vurdering • Nordic Cattle Genetic Evaluation

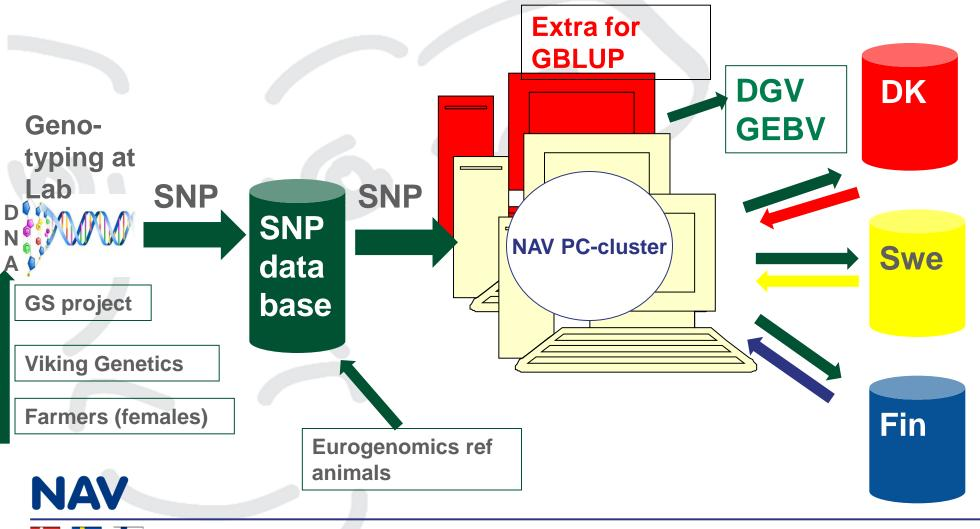
#### **Abbreviations**

- DGV (SNP effects)
  - Direct Genomic Value
- EBV (phenotypic data from farms) DRP
  - Estimated breeding value

GEBV (SNP effects + phenotypic data)
 Genomic Enhanched Breeding value
 Genomic Enhanched Breeding value
 MAX
 Max
 Mordisk Avlsværdi Vurdering • Nordic Cattle Genetic Evaluation



Nordisk Avlsværdi Vurdering • Nordic Cattle Genetic Evaluation



Nordisk Avlsværdi Vurdering • Nordic Cattle Genetic Evaluation

#### **Requires 3 runs for all traits**

- **1. Traditional EBV estimation**
- 2. Genomic prediction to get DGV
- 3. Bi-variate blending estimation (EBV&DGV) to get GEBV



- DGVs have to be estimated often (wish from VG each month) – (>40 traits for all 3 breeds)
- EBV (traditional evaluations) 4 times a year
- GEBV (DGV & EBV)

- The official breeding value (printed on certificates etc.)
- 4 times a year or as often as DGVs still open

- A lot of evaluations require things are streamlined
- We need to develop it stepwise: It means we will not be able to estimate DGVs 12 times a year from primo 2011

# Prediction model and dependent variable used in unofficial routine runs

Holstein	RDC	Jersey
DRP	EBV to DRP	EBV to DRP
GBLUP	Bayes to GBLUP	Bayes to GBLUP
Since spring 2010	Change November 2010	Change November 2010

NAV's goal is to use the same models and dependent variables for all breeds to make things streamlined - given we have no strong scientific reasons to differentiate



ΝΔ

# Prediction model used in unofficial routine runs

- Bayes
  - Different variance on SNPs (assumes some genes have larger effect)
  - Computationally heavy
  - GBLUP

NAV

- Same variances (many genes, small effects)
- Fast computation

No differences in validation correlation

Nordisk Avlsværdi Vurdering • Nordic Cattle Genetic Evaluation

## Dependent variable used in unofficial routine runs

#### DRP

NAV

- Equivalent to a daughter group mean corrected for fixed effects – back transformed from EBV
- Do not include pedigree information

Nordisk Avlsværdi Vurdering • Nordic Cattle Genetic Evaluation

# Prediction model and dependent variable

- RDC September 2010 and Jersey October 2010 (Gao&Su)
  - Comparison DRP/EBV and GBLUP/Bayes
  - Conclusion DRP is preferable dependent variable and GBLUP and Bayes give similar results

Nov 2010 changes in DGV:

NAV

Correlation DGV-old and DGV-new about 95%!

# Prediction model and dependent variable used in unofficial routine runs

#### Status 24.11.2010

• Holstein

- NAV estimates DGVs
- RDC and Jersey
  - Aarhus University still estimates DGVs
  - NAV will take over during the coming months

# Future prediction model and dependent variable

- If future R&D show significantly higher validation reliabilities by changing model for all or a single breed we will also differentiate for the routine run
- Choice for routine evaluation does not influence R&D work, but R&D has to have future possibilities for implementation in mind

ΝΔν

#### **Combining DGV and EBV**

Assumptions

- DGV robust stabile from evaluation to evaluation
- We need to know the reliability of EBV and DGV to be able to combine
- Assumptions are especially critical when comparing 1 year old bull with 5 year old with daughter groups



### Reliabilities DGV, examples Holstein

Trait	Validation correlation <sup>2</sup>	r² (DGV)
Protein	0.55	0.63
Fertility	0,45	0.55
Mastitis	0,48	0.62
Legs	0,24	0.45
Udder	0.53	0.72

Reliabilities have to be expressed exactly in the same way for all breeds DGVs will be scaled so there STD match the reliabilities



ΝΑν

#### **Method - blending**

```
NAV decided to use Mäntysaari & Stranden
(2010) method
BLUP – bivariate model
DRP – trait 1
DGV – trait 2
```



#### **Bi-variate model**

**Bi-variate - "EBV-trait" and "DGV-trait"** 

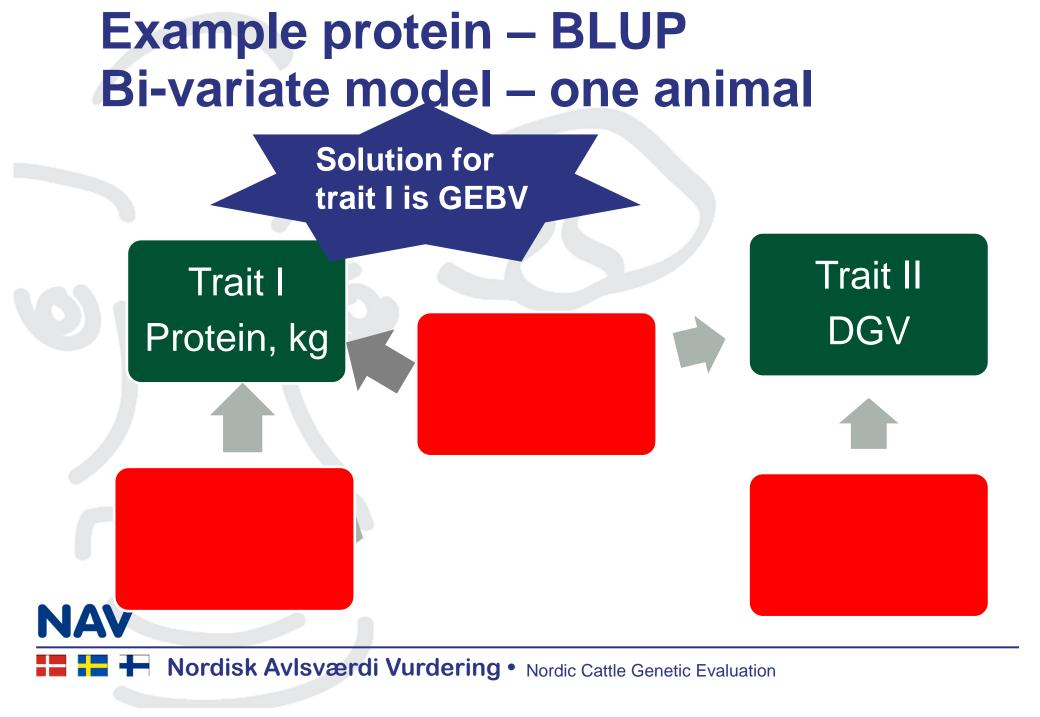
#### **Requires 3 runs**

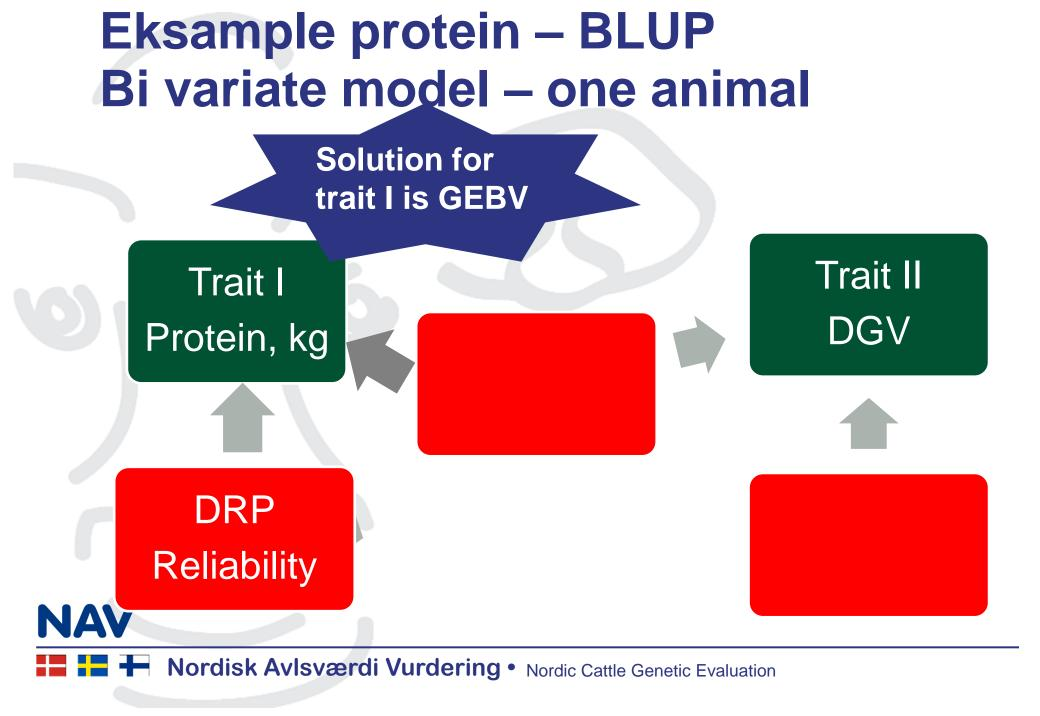
NAV

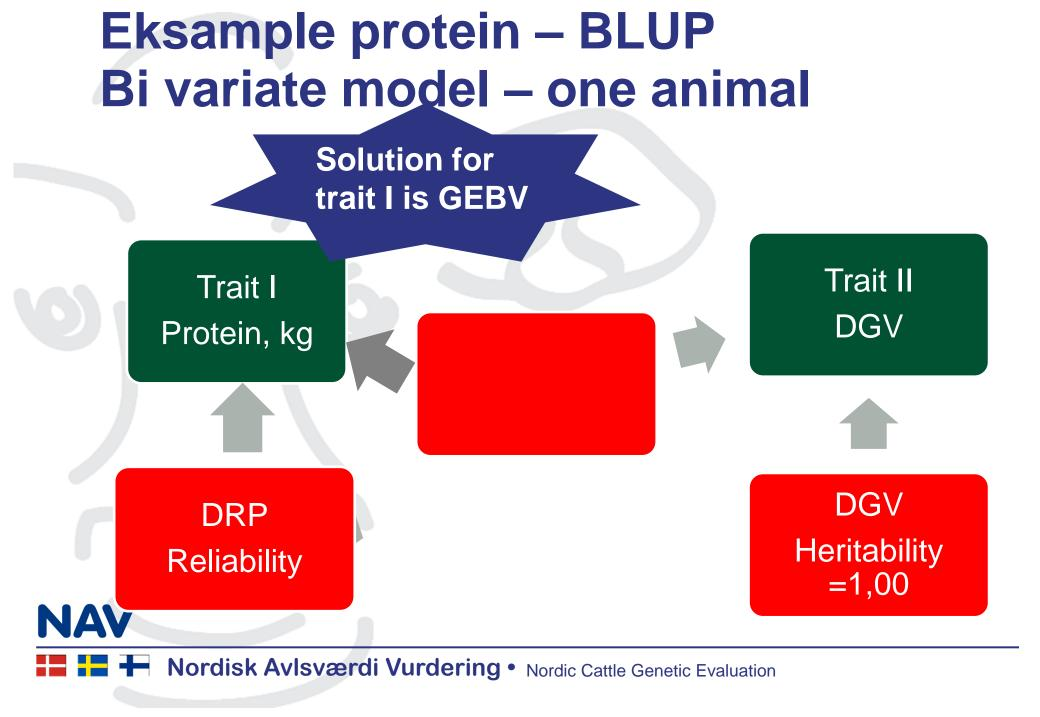
- **1. Traditional EBV estimation**
- 2. Genomic prediction
- 3. Bi-variate blending estimation

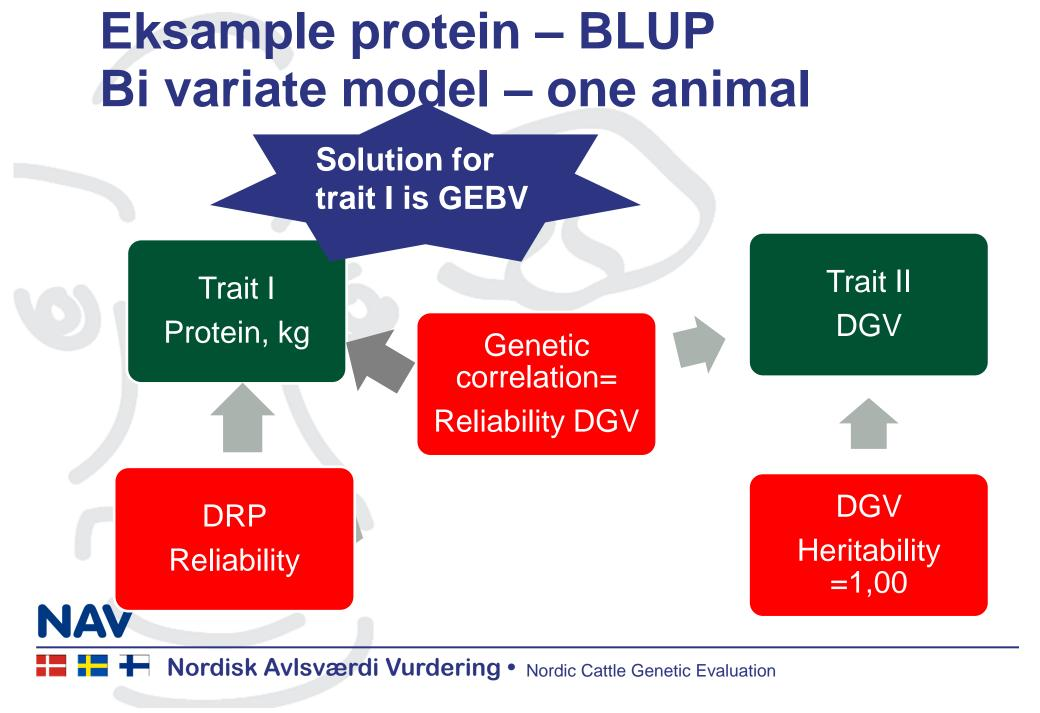
Future maybe one step procedure











#### **Blending in two steps**

- 1. Early 2011
  - DRP for bulls and DGVs
  - All candidates and bulls get GEBVs
- 2. Later 2011

- DRP for cows and DGVs
- All animals get GEBVs also female relatives to genotyped animals

### DRP

NAV

1. We have a method for calculation of DRP for bulls from EBV (Strandén & Mäntysaari, 2010)

2. We investigate if the method works for estimation of DRP from cows from EBVs. (MTT is working on it)



#### **Blending and relationship**

- In the traditional estimation of breeding values information goes from an animal to relatives (progeny and parent)
- For genomic information the same take place, but if an animal is genomic tested then a genotyped relative does not provide extra genomic information.

### How much extra information do we get from pedigree – additional to DGV?

Holstein - Protein	Ped	Pedigree	
	1/2Sire+1/2Dam	<sup>1</sup> / <sub>2</sub> Sire+1/4MGS	
DGV+Pedigree	<b>49.8%</b>	49.4%	
DGV	<b>49.7%</b>	49.4%	
Pedigree	13.0%	12.5%	

Note pedigree add very little extra information! Bull dam add no extra information!



Nordisk Avlsværdi Vurdering • Nordic Cattle Genetic Evaluation

**Preliminary results** GEBV for candidates

**Correlation between:** 

- Sire+MGS pedigree index and EBV about 50%
- Sire+MGS pedigree index and DGV about 70%
   DGV-GEBV about 95%



Combining DGV and pedigree for candidates (young animals)

#### **Results show:**

- (Sire +MGS) add very very little extra information
- Bull dam add no extra information, but a potential risk of bias



#### **Reference bulls**

ΝΔ

 Reference bulls can get more reliable GEBVs by including DGVs, especially for functional traits

 But DGVs for reference bulls are highly correlated to EBV, because we use a very over saturated model – much more SNPs are estimated than number of bulls in the ref. pop.



How to test if blending of DGV and EBV is optimal for reference bulls?

We can estimate GEBVs for the same bulls with daughters in two ways:

- 1. Treat the bull as a candidate and combine DGV and EBV
- 2. Treat the bull as a reference bull and combine DGV and EBV

Hopefully we get the same results otherwise we will see fluctuations in GEBV in practice

Nordisk Avlsværdi Vurdering • Nordic Cattle Genetic Evaluation

### Preliminary results - Holstein Protein – correlation EBV-GEBV

	R <sub>ia</sub> <sup>2</sup> , %	Correlation
I Ref bulls born 95-04	<88	0.96
II Ref bulls born 95-04	88-93	0.996
III Ref bulls born 95-04	93-97	0.999
IV Ref bulls born 95-04	>97	0.998

Production traits only small changes if a bull has a full daughter group

Nordisk Avlsværdi Vurdering • Nordic Cattle Genetic Evaluation

### **Preliminary results - Holstein Fertility – correlation EBV-GEBV**

	Ria2, %	Correlation
I Ref bulls born 95-04	<55	0.70
II Ref bulls born 95-04	55-69	0.91
III Ref bulls born 95-04	69-83	0.96
IV Ref bulls born 95-04	>83	0.98

Functional traits significant changes even though the bull has a full daughter group

Nordisk Avlsværdi Vurdering • Nordic Cattle Genetic Evaluation

# 1. What will happen in practice – DRP bulls

- Pedigree information adds very little extra information
- EBVs for bulls with milking daughters will change significantly for functional traits, but also for yield, if reliability is moderate reliability DGV = reliability EBV

### 2. What will happen in practice– DRP cows

- EBVs for genotyped cows will change significantly – DGV gives a lots of new information – reliability DGV>> reliability EBV
- EBVs for cows related to genotyped animals can also be changed a bit.



How to estimate GEBV for combined traits e.g mammary system?

- Blending DGV and EBV for linear udder traits or
- Blending DGV for udder and EBV for udder
   Need to be analysed!



### **Ongoing work – genomic selection**

- NAV take over unofficial routine for Holstein
- Change of dependent variable and model RDC and Jersey
- Test based on Holstein about blending, combining traits, reference bulls, DRP cows etc.



#### **Key points - publication rules**

#### **Under discussion**

- Publication of GEBVs from bulls at 18-20 month age (after "test" inseminations) versus as early as possible
- Extra information DGVs?
- Frequency of evaluations Final goal DGV 12 times per year and GEBV 4 times or?



#### **Practical implementation**

- NAV hope to be able to publish the first official GEBVs early 2011, BUT several things need to tested and clarified before it is possible
- GEBV for Holstein might be published before GEBV for RDC and Jersey



### NAV's plan

- 1. Blend using DRP for bulls and DGV
- 2. Blend using DRP cows and DGV all animals evaluated
- 3. Test better method

NAV

#### **Status:**

- Test run ongoing~ routine as soon as possible – hopefully Feb 2011
- DRP-cows under investigation – 2011+
- One step